# Chelmsford Property Update



JANUARY 2017

# Growth of the Private Rental Sector in Chelmsford

The PRS (Private Rental Sector) in the UK has grown considerably in both size and importance over the last five years and is now worth a staggering £1.29 trillion. To contextualise, that is 1.29 million stacks of pound coins, with each stack being a million coins high. The PRS now makes up 18% of the housing stock in England alone and is expected to rise to more than a third by 2032.

Because of this rampant growth, it is no surprise to see that 15.1% of homes in Chelmsford are privately rented, which is encouraging for private landlords and would-be investors. Even homeowners have something to think about, as they may be tempted to turn the family home into a source of income, or indeed use their pension pot to become a landlord.

A decade ago, buying a home was a very different experience. Post-credit crunch the landscape in Chelmsford has changed, with many younger people unable to buy their own homes due to house price growth outpacing wages. This has made it both logical and practical for many people to rent, choosing between renting privately or using the options available from the local housing association.

10 years ago, of the 39,790 households in Chelmsford, around 35,420 were owner-occupied. Today the number of households in Chelmsford has risen to 43,200, with the number of owner-occupied

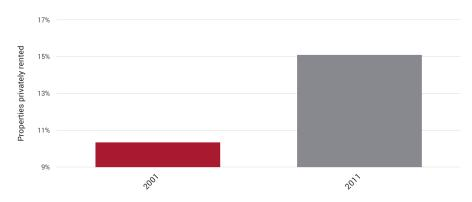
properties rising to 35,770. In 2001, only 4,120 properties were rented by private tenants compared to 2011's figure of 6,530 — an increase of 58.5%.

Long gone are the days when tenants viewed rented accommodation as a stopgap; today many renters are in it for the long haul, often taking initial two-year contracts and sometimes staying for up to five years or longer. While this is ultimately good news for private landlords wanting to minimise void periods, it also means that tenants have higher expectations and are more discerning about their rented

attention to detail that comes from this approach will help mitigate the expected refurbishment losses from reduced tax relief in the years ahead. The reduction in tax relief from 45% to 20% will affect buy-to-let landlord investors over the next few years and probably put some people off becoming landlords. However, the ones who are savvy and make the most informed decisions will continue to prosper in the PRS.

Looking ahead, we expect the recent changes to stamp duty on second homes to create a small increase in the proportion of owner-occupiers relative to the PRS. But the sky-

### The growth of the private rented sector in Chelmsford between 2001 and 2011



homes. They are inclined to pay that little bit extra to get exactly what they desire from a home, and landlords will need to ensure their properties are in the best condition possible if they are going to maximise their return.

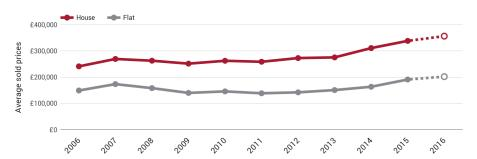
There is certainly a benefit for landlords who run their property portfolios as a business; the

high level of demand for houses in Chelmsford means the capital value of properties is set to remain strong.

If you are interested in purchasing your first, second or umpteenth buy-to-let, please visit our office for a friendly chat so we can give you the inside track and lowdown on being a landlord in Chelmsford today.

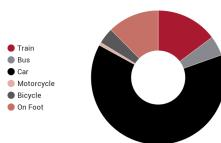
#### Long-term property price review in Chelmsford

It is the time of year when we can look at how property prices in 2016 fared in comparison to the decade preceding it. With property price data still to come through for the end of the year, our estimates paint a promising picture. The average flat price increased by 5.8% to £202,300 and the average house price increased by 5.3% to £356,500 versus 2015 prices.

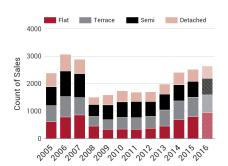


### How do residents in Chelmsford get to work?

An analysis of commuting preferences in Chelmsford shows that the majority of people use a car (63.4%). This is followed by train (14.8%), and then on foot (12.4%). It will be interesting to monitor how this pattern changes over time given the trend in Chelmsford and everywhere else to use more public transport and healthier options.



#### Overview of the Chelmsford market structure



The total number of property transactions and the mix of properties are strong indicators of the buoyancy of the local property market in the area. The adjacent chart gives an indication of the changing market structure in Chelmsford. We estimate that 938 flats, 654 terraces, 593 semis and 457 detached properties were sold in 2016.

#### Lifecycle mix in Chelmsford

Where people are in their lifecycles can be a real indicator of the character of the local area. In Chelmsford, the lifecycle mix of residents can be split into the following six categories:

Young and Single	Young Family	Mid-stage Family	Mature Family	Empty Nesters	Retired
Ť			Min		
22.9%	18.9%	15.0%	12.2%	10.5%	20.5%

Source: ResiAnalytics, Office for National Statistics and Land Registry © Crown copyright 2016. Note: Dotted lines indicate estimates based on historical patterns.



Neil Baldock
Director



Matthew Baldock
Director



**01245 835 859** www.charlesdavidcasson.co.uk